



Thai sugarcane production - How does it compare to global competitors?

Dr. Pipat Weerathaworn, Samuel Balieiro













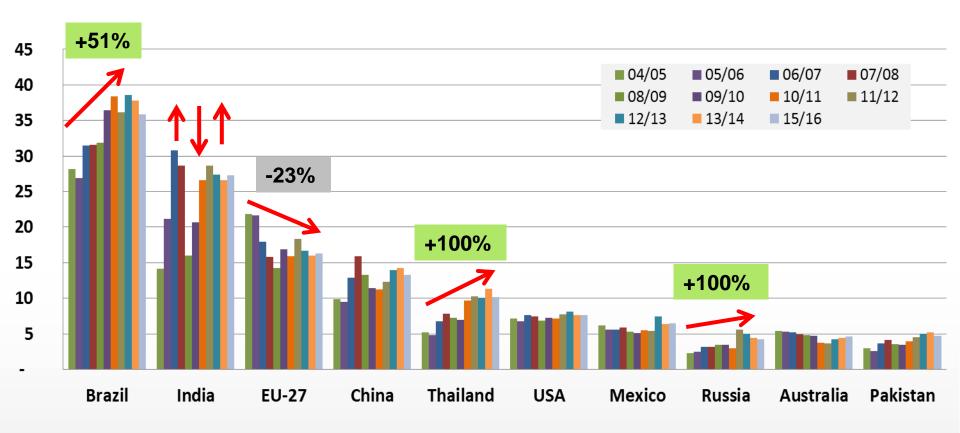
June 30th 2016 Global Forum, Bangkok

Agenda

- Overview of sugar production and exporters
- Sugar typical farms and partners
- Yields developments
- Typical farms production costs
- Summary



Top 10 global sugar production (in Mio. t raw sugar equivalent)

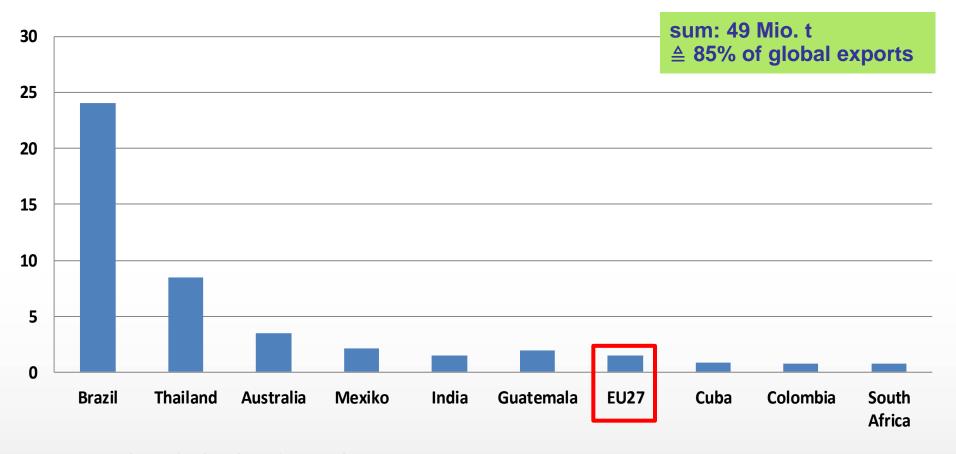


- The first 10 countries produce 176 Mio. t (77% of global production)
- Sugar beets make up around 20% of the total sugar production



Top 10 sugar exporters (2014/15)

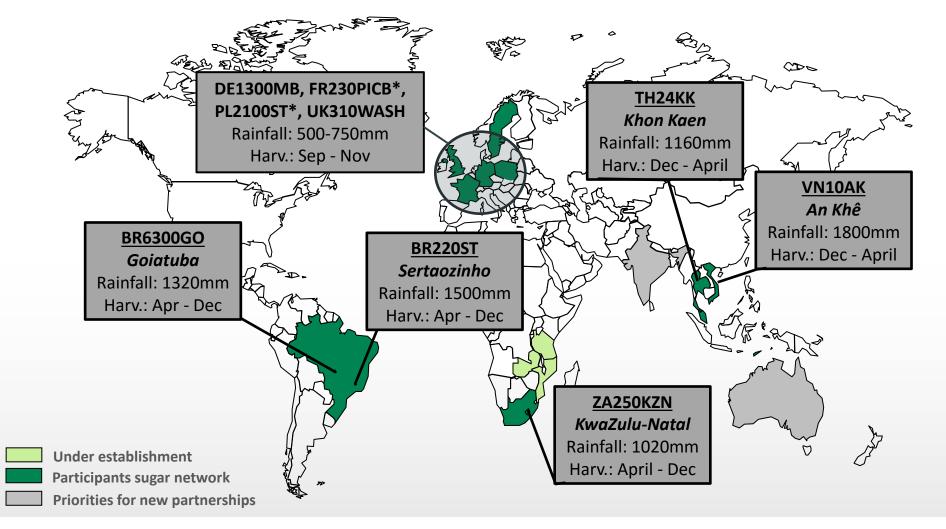
(in Mio. t raw sugar equivalent)



- Brazil and Thailand are the major exporters
- EU exports around 1.3 Million t (after 2017?)



Typical sugar farms – agri benchmark network





Sugar network – National Partners

Brazil



Dr. Carlos Xavier UFSCar



Haroldo Torres
PECEGE/USP

Thailand



Dr. Pipat Weerathaworn NRCT

South Africa



Divan van der Westhuizen BFAP

Vietnam



Ngoc Luan Nguyen SDCC

UK



Ben Lang University of Cambridge

France



Bernoît Pages Arvalis

Poland



Pawel Boczar Poznan University

Sweden



Johann Lagerholm VäxtRåd

Management team

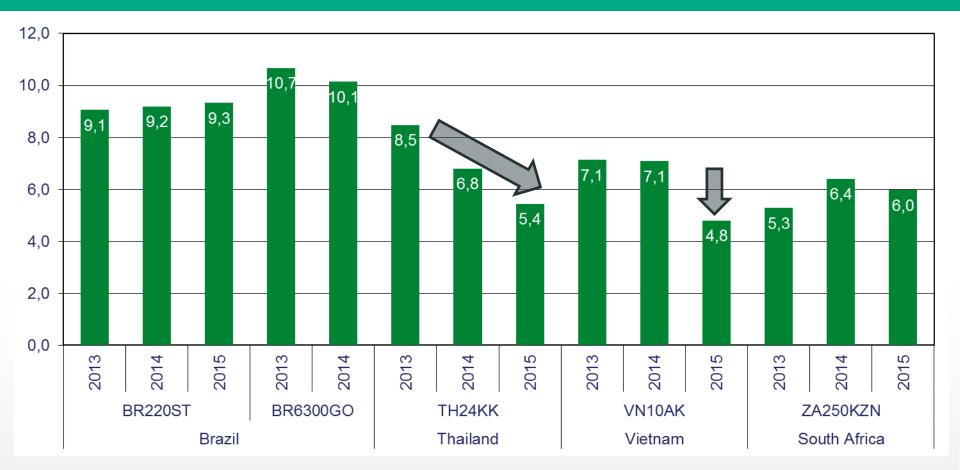


Dr. Thomas de Witte (DE)
Thünen Insitute



Samuel Balieiro (BR)
Thünen Insitute

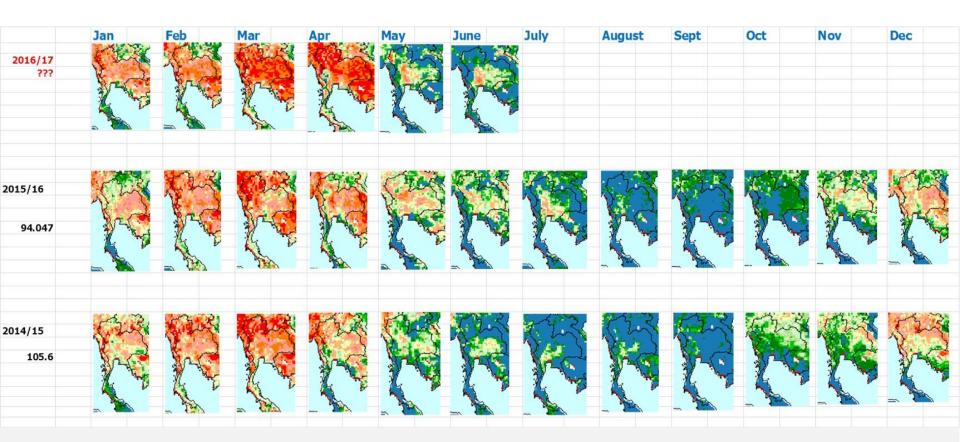
Yields in t of recoverable sugar/ha



- Brazilian yielded at least 2 t/ha higher than the other countries (2015)
- 2015: Vietnam and Thailand facing serious weather problems



Soil water availability - Thailand

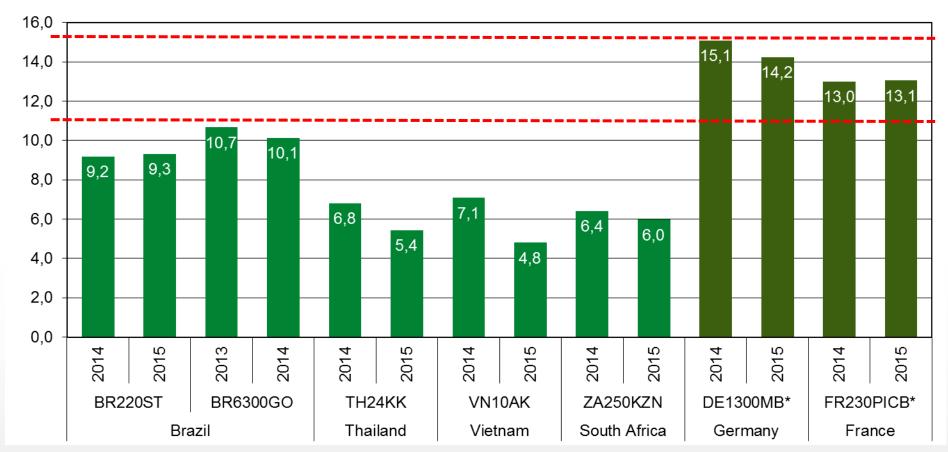


- Very strong rainfall variation
- Affecting cane plants in important stages of development





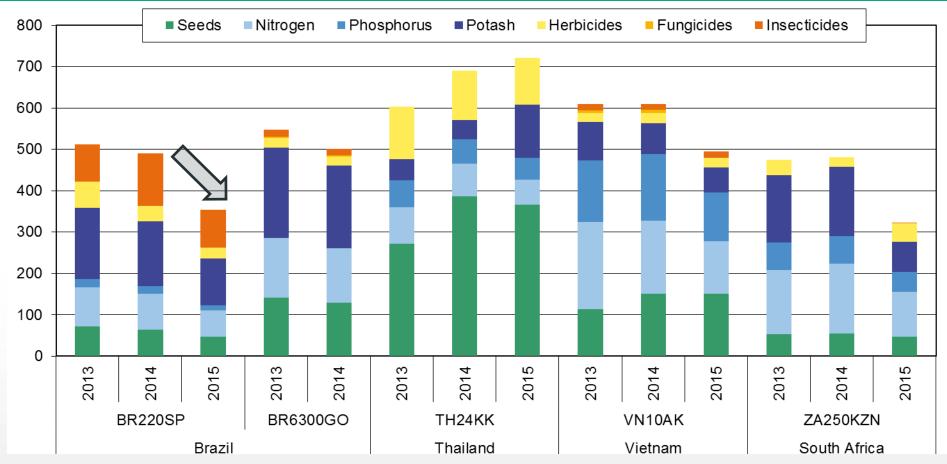
Yields in t of recoverable sugar/ha (II)



- Sugar beet yields are significantly higher than sugarcane
- 2014 and 2015 were very good years for sugar beet production



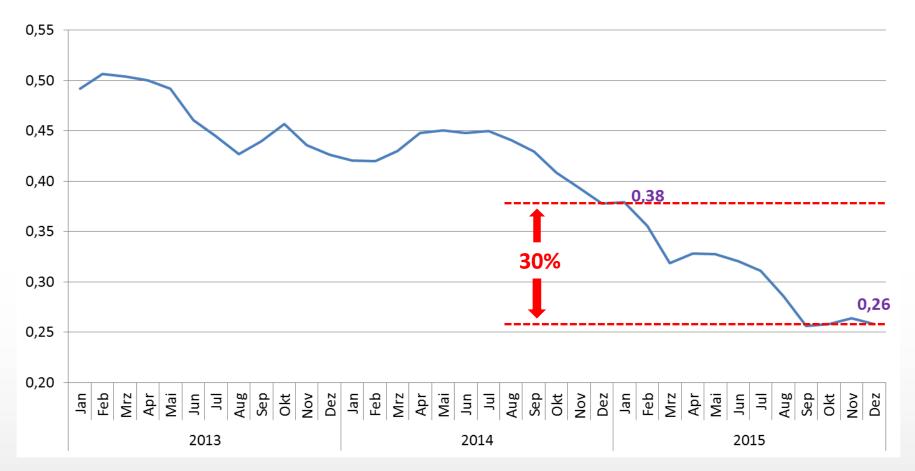
Direct costs (USD/ha) – av. throughout the cycle



- Seedcane is an important cost component in Thailand
- Brazil and South Africa became more competitive because of exchange rate



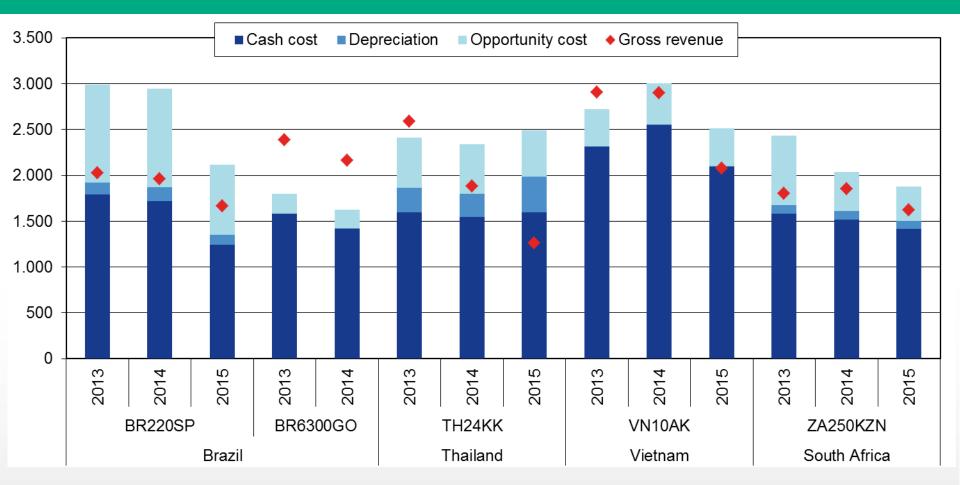
BRL to USD



- Brazilian Real lost 30% of its value while compared to USD in one year
- Increase in international competitiveness without technical improvements



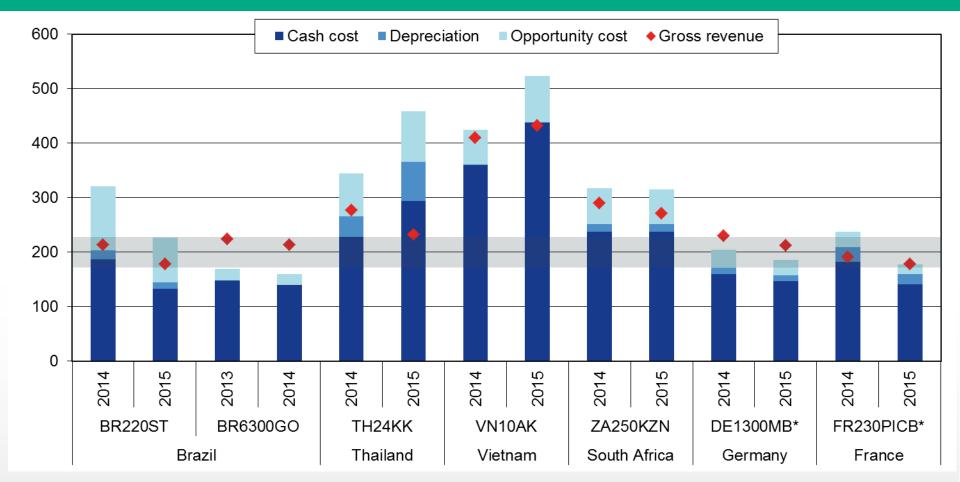
Total costs and gross revenue (USD/ha)



- Thailand and Vietnam with very hard years
- Most farms are covering cash crop and depreciation



Total costs and gross revenue (USD/t)



- Sugar beet is very competitive in high yielding countries
- Probably differences in processing costs between beet and cane



Summary

- 1. Strong droughts have led to a strong negative impact in yields (2015) in the Thai and Vietnamese farms
- 2. Brazilian farms produce around 2 t of rec. sugar more than the competing countries
- 3. Apparently there is no major cost disadvantages to use manual harvesting while compared to mechanized
- 4. Outsourcing operations seems to be a good option to reduce machinery and labor requirements in the farms
- 5. Most farms are covering cash cost and depreciation
- 6. EU sugar beet production is at least in the farm level very competitive to sugar cane production



Knowledge is our business

Thank you for your interest in agri benchmark.



Samuel Balieiro, M.Sc.

- Member of agri benchmark Cash Crop team -

Thünen Institute of Farm Economics Bundesallee 50, 38116 Braunschweig Germany

phone +49 - 531-596-5135 mobile +49 - 0152-2311-1071

e-mail samuel.balieiro@thuenen.de internet

www.agribenchmark.org

www.thuenen.de

